





CTM-ONE Technical data sheet @ Cash Support BV. The Netherlands

Copyright

Handbooks and software are subject to copyright. It is illegal to reproduce them completely or partially, to reprint or to translate them. Use of this material is subject to explicit authorization from Cash Support BV. Cash Support BV reserves the right to make modifications to the machine.

Disclaimer

This publication could include technical inaccuracies or typographical errors. This publication is provided "as is" without warranty of any kind either express or implied and the contents are subject to change without notice. Cash Support BV is not liable for any direct, indirect or other damages.

© by Cash Support BV. All rights reserved.



CTM-ONE Technical data sheet @ Cash Support BV. The Netherlands

CTM-ONE

Introducing a new generation of Automated Cashier Machine specifically designed for the casino floor. The CTM-ONE encourages player self-service, relieving your cash desks and avoiding long queues. The CTM-ONE is able to issue Player Cards or Tickets, accept cash deposits, payout against a card or ticket, and payout jackpots. Furthermore, the "bill breaker" function enables players to exchange bills for smaller denominations or coins.







Components

Banknote acceptor. (you can choose between more than 50 currencies)

Туре	Denomination (EUR)	Storage capacity (bills)	Input in 4 directions	Validation Speed	Buffer
JCM iVIZION SS/SU/HC	€5 - €500	600/1000/3000	Yes	2s	1 bill
MEI SCL 83/85	€5 - €500	1200/2200	Yes	2s	1 bill

Chip Card reader (optional):

Туре	Motorized	Card retention possible	Storage capacity	Reject capacity	
Sankyo SCT 308	Yes	Yes	200	2000	
SCT0M0-1130	Yes	Yes	300	2000	

Coin output (Hopper):

Payment with cash requires at least 1 coin hopper, 4 hoppers are possible

Туре	Value>	0,01€	0,02€	0,05€	0,10€	0,20€	0,50€	1€	2€
MK2	Max.number	1156	868	676	677	481	364	404	349

Notes output (option):

		Max. number of notes per cassette (example €)						
Туре	Value ->	5€	10€	20€	50€	100€	200€	
Wincor	Max.number	2800	2800	2800	2800	2800	2800	



CTM-ONE Technical data sheet @ Cash Support BV

The Netherlands

Components (continued)

Touch-Panel

Graphical User Interface, using TFT-Technology (15") with high resolution (800x600), allows fast and easy customer interaction.

Printer.

Type: Swecoin Paper: 80 mm wide, 150 m / paper roll

Server based Jackpot pay out: Atronic Galaxis Jackpot MCC BALLY

Server based output of player card: **Atronic Chipcash REAC MagicPay**

Server based Ticket In Cash Out (TiCo): MCC Bally IGT IVS EZpay Konami KCMS IG GTI



Room:

+5°C to + Temperature range Relative humidity Climate

10% to 80% not condensed 3K3 according to DIN IEC 721 (dust-free)

Installation in interior space Heat emission of machine 260 W, if necessary install cooling system.

Floor conditions

General: Level and horizontal. Max 1mm difference in height in the area of installation 900 kg/m Load-bearing capacity: Anchorage: M 8 screws and expansion anchor S10 in concrete. Screw anchor holes of up to 100mm depth must be drilled into the floor.



CTM-ONE Technical data sheet @ Cash Support BV. The Netherlands

Ambient conditions (continued)

Delivery and Implementing Delivery Palette:

Delivery Wooden box:

Passage openings only for the Palette: Floor protection:

Protection of openings:

Width 80 cm; depth 120 cm; height 188 cm Weight about 340 kg Width 100 cm; depth 170 cm; height 205 cm Weight about 464 kg Width at least 85 cm; Height at least 200 cm It is recommended to protect the whole transport way, for instance by using plates of wood It is recommended to protect all openings and narrow paths.

Thresholds and steps need special disposit ions and must be notified before getting the offer. Hess does not take responsibility for any floor damage.

The installation place has to be dust-free, when the machine is installed. If the environment is not dust-free precaution must be taken to protect the machine against dust.

363 kg

Liability is excluded for damages, arising from bad environmental conditions.

Specifications

Weight	
Empty	
Fully loaded	

Electrical data Mains voltage: Mains frequency: Stand-by power input: Fuses: Fault current fuse: Nominal current: Peak switch-on current: Heat emission: Uninterruptible power supply:

450 kg AC 220 V-240 V ± 10% 50/60 Hz 190 VA Transaction power input: 350 VA T 10 A or 16 AL

0,03 A 2 A 40 A 260 W 750W (option)





Specifications (continued)

Machine	connections

Earthing contact sockets: LAN – connection(RJ45) 3 yes, Ethernet

PC connections:

Printer connection (A4) yes Monitor- / System connections tyes

All connections should be located within 1 m around the machines connection field (lower left on backside of the machine).

Standards:

Product safety as per Interference suppression as per Interference immunity Protection class 1 EN 60950 EN 55022 B EN 50082-1 Earthing connection



Standard: Other colors: Other elements: All metal sheets RAL 9005/9006 On request, even partial, optional All chassis parts in varnished 3 mm sheet steel

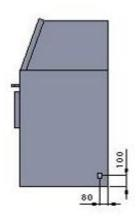




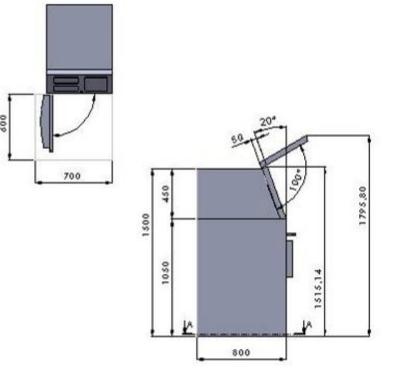
Dimensions & Service Area

Machine: Width x height x depth 600 x 1500 x 880 mm. For service of the machine, a service area in front of the machine is required. This space allows the door to open completely.

Dimensions: (in mm, not to scale)





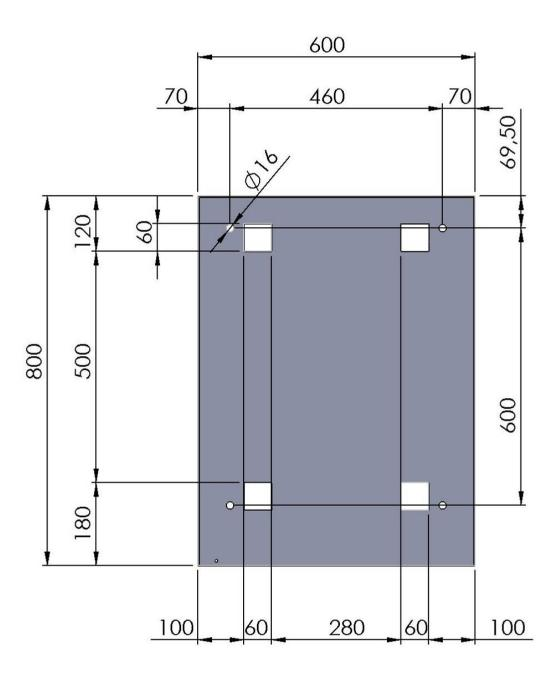






Dimensions & Service Area (continued)

Drill plan for anchorage: (in mm, not to scale)



Update 09-2016. No responsibility is taken for the correctness of this information. Technical information is subject to changes.

